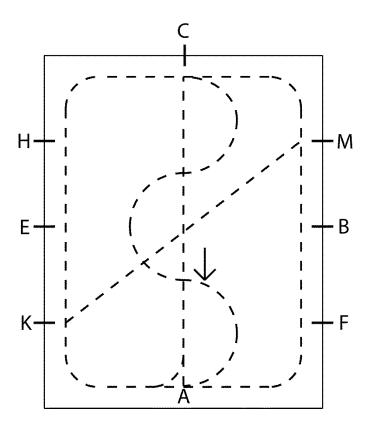
APPENDIX

Junior Division Saddle Seat Pattern #2

Each item to be scored from 0-10 points. Total possible is 90 points.

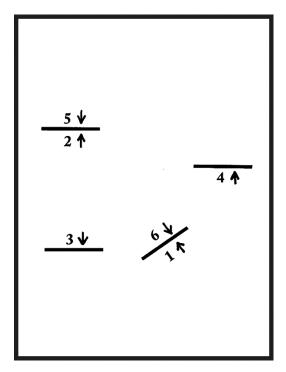
#	Letter	Test #2	Points	Total
1	A X C	Enter rising trot or second gait down centerline Walk, Track to the right	10	
2	C to A	Demonstrate a three (3) loop serpentine at the posting trot or second gait, showing two changes of diagonal (on centerline).	10	
3	A K	Track right on rail Walk	10	
4	Btwn H & C	Canter right lead	10	
5	А К-Х-М	Walk Change rein	10	
6	Btwn M & C	Canter left lead	10	
7	K A	Trot Turn left on centerline	10	
8	х	Halt, Back four to six steps leave area at a free walk on a loose rein	10	
9		Rider's position and effective use of aids.	10	
Entry #			Total Points	



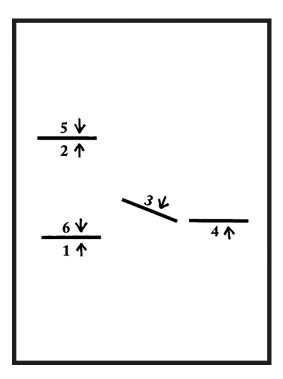
APPENDIX

Junior Division Equitation Over Fences

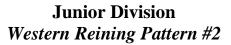
Pattern #1

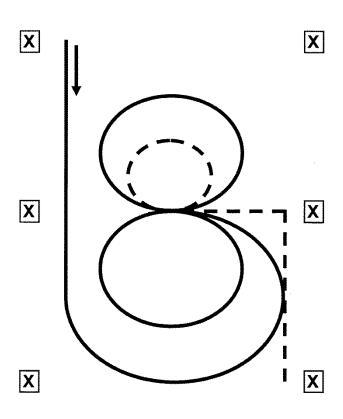


Pattern #2



APPENDIX





- Jog along the right rail to the center marker. Stop.
- 2. Execute a ninety (90) degree turn on the haunches to the left. Jog to the center of the arena, and do a figure eight and one-half, first circle to the right at the jog, left circle at the canter, change leads at the center of the arena, then do a right circle at the canter. Stop at the center of the arena.
- 3. Execute a one hundred and eighty (180) degree turn on the haunches to the right.
- 4. Lope around the end of the arena and down the left side. Stop approximately even with the third marker.
- 5. Back at least ten (10) feet. Hesitate to show completion of the pattern.
- 6. Walk to the judge and stop for inspection.